

GOVERNMENT OF KARNATAKA

DEPARTMENT OF HEALTH & FAMILY WELFARE

COVID-19

MEDIA BULLETIN

DATE: 09-05-2023

The first case of Corona Virus infection, which has caused a pandemic resulting in catastrophic health implications and human miseries throughout the globe, was detected in state on 08.03.2020. It was a case of international traveler returning to Bengaluru Urban.

A robust surveillance system with elaborate contingency plan is in place for limiting the spread of the disease.

In the fight against COVID-19 pandemic an effective intervention in the form of COVID vaccination has been implemented in Karnataka since January 16th 2021 as per Government of India operational guidelines.

The state is addressing the ongoing challenge of COVID 19 through the 5 pillars of Management i.e., "Test- Track- Treat- Vaccinate and Adherence to COVID Appropriate Behaviour".

1	Today's Discharges	138		
2	Total Discharges	4046544		
3	Today's Tests Conducted	11361		
4	Total Tests Conducted	70732972		
5	Today's Positives	75		
6	Total Active Cases	511		
7	Deaths Reported Today	0		
8	Total Covid Deaths	40311		
9	Total Positive Cases	4087408		
10	Positivity Rate for the day	0.66%		
11	Weekly Total Positivity Rate [#]	1.01%		
12	Case Fatality Rate (CFR) for the day			
13	Weekly Case Fatality Rate [#]	0.58%		

From 03-05-2023 to 09-05-2023

		CUMU	LATIVE					
SI. No	Intl Airport	No of Intl flights	No of passengers	Passenger tested	Result Recived	Positive Reports	Positive (May -2023)	Positive since 2020
1	Bengaluru	29	5843	112	137	2	9	3668
2	Managaluru	6	912	21	0	0	0	678

	Particulars	Cumulative
Α	Total Passengers screened at Air ports	2881683
В	Total Passengers tested at Airports	84251









COVID-19 Vaccination cove Source: CoWII	erage report as on 09 N Portal district wise	
	Day 843 (till 3:30 PM)	Cumulative (16.01.2021 to 09.05.2023)
Achievement of HCW 1st dose	0	766654
Achievement of HCW 2nd dose	0	767122
Achievement of HCW Precaution Dose	0	545257
Achievement of FLW 1st dose	0	946409
Achievement of FLW 2nd dose	0	949625
Achievement of FLW Precaution Dose	0	610747
Achievement of 12-14 years 1st dose	0	2325325
Achievement of 12-14 years 2nd dose	1	2150848
Achievement of 15-17 years 1st dose	0	2816434
Achievement of 15-17 years 2nd dose	0	2719847
Achievement of 18-44 years 1st dose	1	29396794
Achievement of 18-44 years 2nd dose	4	29576403
Achievement of 44-59yrs 1st dose	0	11601257
Achievement of 44-59yrs 2nd dose	0	11776643
Achievement of above 60 years 1st dose	0	7321568
Achievement of above 60 years 2nd dose	0	7450863
Achievement of 18+ years Precaution Dose	1	6716665
Achievement of 60+ years Precaution Dose	0	3711334
Achievement of > 45 years 1st dose	0	18922825
Achievement of > 45 years 2nd dose	0	19227506
Total 1st dose administered	1	55174441
Total 2nd dose administered	5	55391351
Total Precaution Doses administered	1	11584003
Total Achievement	7	122149795
Severe AEFIs	0	2
Serious AEFIs	0	23

LABORATORY DATA

Test done details -08-05-2023

Date	Rapid Antigen Detection Test		
Today	6648	4713	11361
Cumulative Total (For 2023 till today)	412781	589643	1002424
Cumulative Total (For 2022)	3165442	9977684	13143126
Cumulative Total (For year 2021)	6954678	35436679	42391357
Cumulative Total (for year 2020)	3726803	10469262	14196065
Cumulative Total (Tilldate)	14259704	56473268	70732972

	Genome Sequencing COVID -19 Variants identified till date.										
SI. No.	Vechiel	March 2021- Dec- 2021		Jan-2022- Dec-2022		Jan-Mar-2023		Apr-23		Grand Total	
	. VoC/VoI	VOC reported	% contribution	VOC reported	% contribution	VOC reported	% contribution	VOC reported	% contribution	VOC reported	% contribution
1	Alpha	156	3.50%	-	-			-		156	0.78%
2	Beta	8	0.20%	-	-	-		-		8	0.03%
3	Delta & its Sublineages	4027	90.70%	599	4.02%					4626	23.09%
4	Others (ETA/kappa/ pango)	184	4.10%	961	6.45%	115	26.86%	32	11.30%	1292	6.45%
5	Omicron of Which	66	1.50%	13319	89.50%	313	73.13%	251	88.69%	13949	69.63%
5a	BA 1.1.529	62	93.90.%	1809	13.58%	2	0.63%			1873	13.42%
5b	BA1	4	6.10%	132	0.99%					136	0.97%
5c	BA2	-		9904	74.53%	16	5.11%			9920	71.11%
5d	ВАЗ	-	-	19	0.14%		0.00%	2	0.79%	21	0.15%
5e	BA4	•	-	102	0.76%	0	0.00%			102	0.73%
5F	BA5		-	1132	8.49%		0.00%			1132	8.11%
	(i) XBB			221	1.65%	295	94.24%	158	99.20%	765	5.48%
	Total	4441		14879		428		283		20031	

^{*}Data received from SSU.











Programmatic Updates

Mental Health Counselling Data (held on 08.05.2023)

No of patients counselled	Cumulative No of patients counselled
0	2808439

1	Karnataka has operationalised State Control Room & District Control Room for real time monitoring, address COWIN portal issues, AEFI queries and media scanning.
02	"Corona Watch" Mobile AP-P- can be downloaded from https://covid19.karnataka.gov. in In this app you can see
	the spots visited by Positive Patients up to 14 days Prior to testing Positive. Also, it shows the nearest First
	Respondent Hospitals and Helpline numbers.
03	During the COVID-19 lockdown period, for assisting public on fever, cold, cough & respiratory Problems
	a unique helpline Number 14410 called "Apthamitra" has been started by Government of Karnataka. 210 lines
	have been reserved for receiving calls of COVID-19.
04	To know the Result of the Covid test using SRF ID, please followthe link-
	https://www.covidwar.karnataka.gov.in/service1

Appeal to Public: Any individual who has been in personal contact with COVID-19 infected person must remain in Home Isolation irrespective of having any symptoms or not. Also, should self-notify if symptomatic to nearest Government Hospital or free call "Aptamitra" Helpline 14410. Follow COVID appropriate behavior such as maintain personal hygiene, wear mask covering both nose and mouth, use tissue paper/handkerchief while coughing or sneezing, frequently wash hands with soap and water or use hand sanitizer, maintain social distance and avoid attending mass social gatherings etc.,

All the Guidelines and Advisories are available at State Health and Family Welfare Department Website:

https://karunadu.karnataka.gov.in/hfw/kannada/Pages/covid-19.aspx

Govt. of Karnataka Official COVID-19 Information Website:

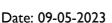
http://covid19.karnataka.gov.in

Date: 09-05-2023

COVID-19 Vaccination Program Information:


Cumulative till 09.05.2023, 3:30 PM (Source: District wise coverage in CoWIN Portal) Achievement of 12-14 Achievement of 15-17 Achievement of 18-44 Achievement of 45+ years District Achievement Health Care Worker **Total Achievement** of 60+ years Total Doses Precautio Dose Precaution Dose 1st Dose 2nd Dose SLNo 1st Dose 2nd Dose 1st Dose 2nd Dose Dose RRMP 382052 373683 Belagavi Mysore Bellary Tumkur Kalaburgi Vijayapura Dakshina Kannada Dharwad Hassan Bagalkot Mandya Raichur Bangalore Urban Chitradurga Shimoga Bidar Davanagere Kolar Haveri Koppal Uttar Kannada Udupi Chikkaballapur Yadgir Bangalore Rural Ramanagara Chikamagalur Gadag Chamarajanaga Kodagu 2325325 2150848 Total

District wise COVID-19 vaccination coverage







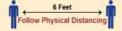




	Districtwise Abstract of COVID-19								
SI. No	District Name	Today's Positives	Total Positives	Today's Discharges	Total Discharges	Total Active Cases	Today's Reported Covid Deaths	Total Covid Deaths	Death due to Non-Covid reasons
1	Bagalakote	0	41315	0	40946	0	0	369	0
2	Ballari	2	117791	4	115983	13	0	1793	2
3	Belagavi	0	101940	0	100932	0	0	1006	2
4	Bengaluru Rural	6	80784	0	79834	36	0	914	0
5	Bengaluru urban	43	1886212	92	1868925	287	0	16999	1
6	Bidar	0	30117	0	29693	0	0	420	4
7	Chamarajanagara	0	44473	2	43925	9	0	528	11
8	Chikkaballapura	0	56260	1	55797	0	0	462	1
9	Chikkamagaluru	0	58291	2	57877	7	0	407	0
10	Chitradurga	0	46715	1	46473	0	0	242	0
11	Dakshina Kannada	1	137312	3	135440	7	0	1855	10
12	Davanagere	0	58500	0	57864	7	0	629	0
13	Dharwada	1	86531	0	85109	2	0	1413	7
14	Gadag	1	30724	0	30380	5	0	339	0
15	Hassana	1	146013	0	144696	6	0	1309	2
16	Haveri	0	27304	1	26628	0	0	676	0
17	Kalaburagi	1	78007	0	77103	9	0	895	0
18	Kodagu	0	50929	0	50571	3	0	354	1
19	Kolara	0	64387	0	63716	4	0	667	0
20	Koppala	0	41621	2	41076	0	0	545	0
21	Mandya	0	102527	1	101814	1	0	712	0
22	Mysuru	4	234480	7	231877	27	0	2576	0
23	Raichuru	0	46482	1	46105	7	0	370	0
24	Ramanagara	0	31352	0	31001	2	0	349	0
25	Shivamogga	6	86086	19	84885	50	0	1150	1
26	Tumakuru	0	160971	1	159736	10	0	1225	0
27	Udupi	0	96502	0	95952	0	0	550	0
28	Uttara Kannada	9	72289	0	71451	18	0	820	0
26	Vijayanagar	0	146	1	146	0	0	0	0
30	Vijayapura	0	41283	0	40759	1	0	523	0
31	Yadagiri	0	30028	0	29817	0	0	211	0
32	Others*	0	36	0	33	0	0	3	0
	Total	75	4087408	138	4046544	511	0	40311	42













Annexure – I

	Today's Discharges						
Sl.No	District Name	Total	Patient Number*				
1	Bagalakote	0	0				
2	Ballari	4	4143474 4143516 4143519 4143541				
3	Belagavi	0	0				
4	Bengaluru Rural	0	0				
5	Bengaluru Urban	92	4143429 4143432 4143433 4143434 4143435 4143437 4143440 4143441 4143447 4143448 4143452 4143460 4143461 4143462 4143464 4143466 4143467 4143477 4143478 4143468 4143470 4143471 4143472 4143480 4143482 4143483 4143485 4143490 4143492 4143493 4143494 4143495 4143498 4143499 4143500 4143504 4143508 4143518 4143528 4143543 4143544 4143546 4143551 4143553 4143554 4143555 4143556 4143577 4143567 4143569 4143572 4143573 4143449 4143451 4143459 4143465 4143479 4143486 4143487 4143488 4143489 4143491 4143558 4143563 4143571 4143603 4143617 4143627 4143629 4143699 4143704 4143710 4143725 4143430 4143436 4143439 4143443 4143445 4143446 4143450 4143454 4143458 4143481 4143501 4143503 4143506 4143514 4143534 4143539 4143552 4143565 4143570				
6	Bidar	0	0				
7	Chamarajanagara	2	4143692 4143694				
8	Chikkaballapura	1	4143631				
9	Chikkamagaluru	2	4143347 4143476				
10	Chitradurga	1	4143663				
11	DakshinaKannada	3	4138245 4141054 4142721				
12	Davanagere	0	0				
13	Dharwada	0	0				
14	Gadag	0	0				
15	Hassana	0	0				
16	Haveri	1	4143635				
17	Kalaburagi	0	0				
18	Kodagu	0	0				
19	Kolara	0	0				
20	Koppala	2	4143792 4143796				
21	Mandya	1	4144068				
22	Mysuru	7	4143475 4143507 4143535 4143559 4143560 4143561 4143562				
23	Raichuru	1	4143591				
24	Ramanagara	0					
25	Shivamogga	19	4143637 4143638 4143639 4143640 4143641 4143642 4143644 4143645 4143646 4143647 4143648 4143649 4143651 4143652 4143654 4143655 4143656 4143657 4143658				
26	Tumakuru	1	4143667				
27	Udupi	0	0				
28	Uttara Kannada	0	0				
29	Vijayanagar	1	4143545				
30	Vijayapura	0	0				
31	Yadagiri	0	0				
, L	Total	138					

^{*} Patient numbers are State P Code

Annexure – 2

Date: 09-05-2023

No COVID-19 Death reported today.



